Physicochem. Probl. Miner. Process. 49(2), 2013, 557-566

ISSN 1643-1049 (print)

ISSN 2084-4735 (online)

www.minproc.pwr.wroc.pl/journal/

Received December 24, 2012; reviewed; accepted March 23, 2013

PRODUCTION OF HIGH QUALITY MAGNESIUM CHLORIDE FROM RECYCLED WASTE MAGNESITE POWDER

Necmettin ERDOGAN^{*}, Erkan YERSEL^{**}, Cengiz CELEBI^{***}, Nevzat KAVAKLI^{***}, Turan BATAR^{*****}

- * Aksaray University, Department of Mining Engineering, Aksaray, Turkey nerdogan@aksaray.edu.tr
- ** Canakkale Onsekiz Mart University, Department of Mining Engineering, Canakkale, Turkey
- *** Ministry of Energy and Natural Resources, Ankara, Turkey
- ***** Gediz University, Faculty of Engineering and Architechure, Izmir, Turkey

Abstract: This study investigates the production of high-quality MgCl₂ from recycled waste magnesite powder with an average particle size of d_{50} 0.079 mm using the HCl acid leaching method. The experimental parameters were, leaching temperature, leaching time, amount of the acid, liquid-to-solid ratio, scale-up factor, acid concentration, particle size and mixing speed. The experiments were performed under reproducible conditions. The results showed that optimum leaching parameters were: temperature of 70 °C, 180 min leaching time, 130 cm³ acid consumption, 3.6 cm³/g liquid-to-solid ratio, scale-up factor of 1, 10.17 M acid concentration, 0.079 mm average particle size and a mixing speed 60 rpm. Under these optimum conditions, the leaching yield was 96.72%. The produced MgCl₂ solution contained 0.04% SiO₂, 0.36% CaO, 0% Fe₂O₃, 0% Al₂O₃, 46.73% MgCl₂, 52.87% L.O.I. and 99.60% MgCl₂+L.O.I. (= MgCl₂·6H₂O). These results indicated that high-quality magnesium chloride can be produced from waste magnesite powder.

Keywords: waste magnesite powder, leaching hydrochloride acid, magnesium chloride, MgCl₂

Introduction

Magnesite (MgCO₃) is a primary source for the production of magnesium and its compounds. Natural magnesite theoretically contains 47.6% MgO and impurities such as silicon dioxide, iron and calcium. It is the basic raw material for the manufacture of alkaline refractory products and used in iron-steel, cement, glass, sugar, lime and paper industries as well as the paint and ink industry, the pharmaceutical industry as an anti-acid, and in the production of many magnesium chemicals (Abali at al., 2006).

Shaped and unshaped magnesite refractories have been used for many years as high strength hot-face refractories in a wide range of furnaces.

They have important applications where high degrees of refractoriness or resistance to basic environments are required, such as steel making vessels and rotary cement kilns (Shikano, 1998; Palco at el., 2002).

Chou et al. (1989) investigated the dissolution of various carbonates (including calcite, magnesite and dolomite) in HCl solutions at 25 °C using a continuous fluidized bed reactor and samples of a relatively coarse particle size. Ozbek et al. (1999) investigated the dissolution kinetics of magnesite with Cl_2 gas in water. They found that the diffusion was controlled through the fluid layer. Harris et al. (1988) studied the production of magnesium from concentrated magnesium chloride solutions. In addition, Abali et al. (2006) investigated the optimum conditions for the dissolution of magnesite with H₂SO₄ solutions. They reported that the optimum conditions were 65 °C, 5/100 g/cm³, 2M, 60 min and 300 rpm. Abdel-aal et al. (1996) analyzed Egyptian magnesite ore (43.32% MgO) from the Eastern Desert leached with aqueous hydrochloric acid. They reported that the optimum conditions of leaching were: ore particle size -0.5 mm, temperature 60 °C, leaching time 15 min, HCl-to-MgO molar ratio 1.06, and liquid/solid ratio of 2.5:1 cm³/g. These conditions led to a recovery of approximately 99.1% MgO. Abali et al. (2011) also investigated the Taguchi method to determine the optimum conditions for leaching dolomite ore in hydrochloric acid solutions. The experimental parameters were leaching temperature, solid-to-liquid ratio, acid initial concentration, leaching time and stirring speed. The optimum leaching parameter levels were found to be temperature 50 °C, solid-toliquid ratio 2%, acid concentration 20 g/cm³ (2 mol/dm³), stirring speed 450 rpm, leaching time 5 min. Under the optimum process conditions, the dolomite ore leaching efficiency was approximately 83%. Ozdemir et el. (2009) investigated the recovery of magnesium from magnesite tailings in aqueous hydrochloric acid solutions with acid leaching in a batch reactor using hydrochloric acid solutions. Subsequently, they also investigated production of magnesium chloride hexahydrate (MgCl₂·6H₂O) from leaching solution. The parameters were the effects of temperature, acid concentration, solid-to-liquid ratio, particle size and stirring speed on the leaching process. According to Ozdemir et al. (2009), the pseudo-second-order reaction model seems to be appropriate for the magnesium leaching.

The aims of this study are firstly to investigate the use of recycled waste magnesite powder to produce high-quality magnesium chloride. For this purpose, the acid leaching method was used to determine the optimum leaching conditions and parameters. The experimental plan was based on parameters and their levels to determine the leaching rate of waste magnesite powder in HCl solutions. To determine the optimum conditions the parameters of signal-noise graphics were drawn. The maximum leaching performance of the waste magnesite powder was predicted from the calculation of the optimum conditions. The produced MgCl₂ solution comprised: 0.04% SiO₂, 0.36% CaO, 0% Fe₂O₃, 0% Al₂O₃, 46.73% MgCl₂, 52.87% L.O.I. and

99.60% MgCl₂+L.O.I. (= MgCl₂· $6H_2O$). These result shows that high-quality magnesium chloride was successfully produced from waste magnesia powder. Thus, waste magnesite powder produced in the electrofilter installation of the ore processing plants can be recycled thus saving money. In addition, the waste powder is prevented from damaging the environment.

Experiment

Material

For the experiments the waste magnesite powder was obtained from the electrofilter output of the ore processing plant of the Kütahya Magnesite Enterprises Company, Turkey. In order to determine the properties of waste magnesite powder sample the chemical, physical and mineralogical tests were carried out. A wet chemical analysis method was used according to the ASTM C574-78 standard and the results were given in Table 1. In order to determine the particle size distribution of the waste magnesite powder, sieve analysis was carried out. Of the material 80% was of d₈₀ size and the average grain size was considered to d₅₀. The results are given in Table 2. In order to determine the d₈₀ and d₅₀, a cumulative undersize graph was drawn to analyze sieving results. The cumulative undersize chart is presented in Fig. 1, d₈₀ and d₅₀ are equal to 0.165 mm and 0.079 mm, respectively. In order to determine the mineralogical structure of the sample, X-Ray Diffraction (XRD) analysis was carried out and analysis of the results is given in Fig. 2. The leaching agent, purchased from Detsan, was 32% acid grade hydrochloric acid (10.17 M) having 1.159 g/cm³ density.

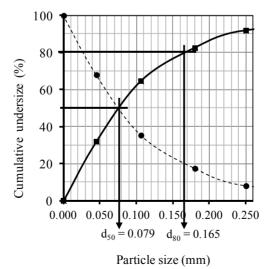


Fig. 1. d_{80} and d_{50} of the waste magnesite powder

Compounds	Weights %
MgO	43.80
SiO_2	13.32
CaO	2.13
Fe ₂ O ₃	2.35
Al_2O_3	0.65
L.O.I	37.75
Total	100.00

Table 1. Chemical analysis of the waste magnesite powder

Table 2. Sieve analysis of waste magnesite powder

Size fraction (mm)	Weights (%)	Cumulative undersize $(\%) \Sigma^{\uparrow}$	Cumulative oversize (%) $\Sigma \downarrow$
-1+0.5	1.97	100.00	1.97
-0.5+0.250	6.15	98.03	8.12
-0.250 ± 0.180	9.38	91.88	17.50
-0.180+0.106	17.92	82.50	35.42
-0.106 + 0.045	32.60	64.58	68.02
-0.045+0	31.98	31.98	100.00
Total	100.00		

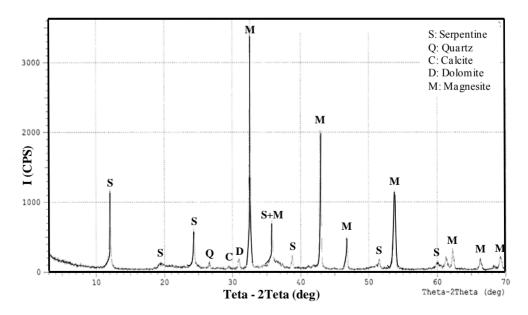


Fig. 2. XRD of the waste magnesite powder

Method

The HCl acid leaching method was used for the production of high-purity MgCl₂. The leaching experimental setup is shown in Fig. 3, and the leaching flow-chart is presented in Figure 4. The experimental parameters are leaching temperature, leaching time, amount of the acid, liquid-to-solid ratio, scale-up factor, acid concentration, particle size and mixing speed as shown in Table 3. The variable leaching parameters are: leaching temperature 30-40-50-60-70 °C, leaching time 60-120-180-240-300 min, amount of acid 100-110-120-130-140 cm³, liquid-solid ratio 3.0/1-3.3/1-3.6/1 g/cm^3 , and the scale-up factor 1-2-3-4-5. The acid concentration of 10.17 M, the average grain size 0.079 mm, the mixing rate of 60 rpm were determined and were applied as fixed leaching parameters. The required quantity of the waste magnesite powder and acid for leaching were calculated according to the stoichiometric formula and weighed. Water, waste magnesite powder and acid were fed sequentially into the leaching tank. The leaching tank was heated indirectly. At the end of the leaching process, the $MgCl_2$ solution was produced by separating the soluble and insoluble minerals using a filter paper. The optimum leaching conditions were determined as a result of the experiment. In order to determine the quality of magnesium chloride in optimum leaching conditions, chemical analysis was performed by wet chemical analysis method according to the ASTM C574-78 standard.

Results and discussion

Waste magnesite powder was received from the electro-filter of the ore processing plant in the Kütahya Magnesite Enterprises Company of Turkey. The results of chemical analysis of sample are given in Table 1. The amount of SiO₂ was 13.32%. The particle size of the sample was analyzed and the results are given in Table 2. Exactly 80% of the material passed through the sieve was d_{80} and d_{50} was the average grain size. The d_{80} and d_{50} were measured as 0.165 mm and 0.079 mm, respectively, and the results are given in Fig. 1. In order to determine the mineralogical structure of the sample, X-Ray Diffraction (XRD) analysis was made, and the results of the analysis are given in Fig. 2. According to the XRD chart the major mineral in the waste magnesite powder is magnesite, and minor minerals are serpentine, calcite, dolomite and quartz. The experimental setup of the magnesium chloride production is given in Fig. 3, and the flow chart is given in Fig. 4. Variable and fixed leaching experiment parameter values are given in Table 3.

In order to determine the quality of the magnesium chloride, chemical analysis was undertaken using a wet chemical analysis method according to the ASTM C574-78 standard. According to the results of the chemical analysis given in Table 5, the solution of magnesium chloride contained 0.04% SiO₂, 0.36% CaO, 0% Fe₂O₃, 0% Al₂O₃, 46.73% MgCl₂, 52.87% L.O.I. and 99.60% MgCl₂+L.O.I. (= MgCl₂·6H₂O). Thus, the results show that high-purity magnesium chloride was produced from the waste magnesite sample.

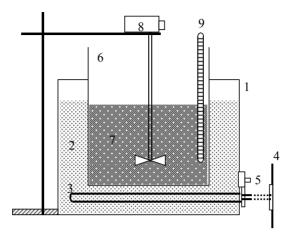


Fig. 3. Leaching experimental setup: 1 – water bath, 2 – water, 3 – heater, 4 – power supply, 5 – thermostat, 6 – glass beaker, 7 – solution, 8 – mixer, 9 – thermometer

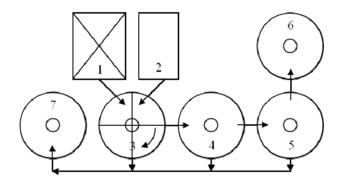


Fig. 4. Leaching flow sheet: 1 – waste magnesite powder tank, 2 – HCl acid tank,
3 – leaching tank, 4 – solution settling tank, 5 – solution settling tank,
6 – clean solution tank, 7 – waste (minerals) collection tank

Table 3. Parameters of leaching experiment
--

	Temperature change	Time change	Amount of acid change	Scale-up change
Leaching temperature (°C)	30-40-50-60-70	70	70	70
Leaching time (min)	180	60-120-180-240-300	180	180
The amount of acid (cm ³)	130	130	100-110-120-130-140	130
Liquid-to-solid ratio (cm ³ /g)	3.6/1	3.6/1	3.0/1; 3.3/1; 3.6/1	3.6/1
Scale-up factor	1	1	1	1-2-3-4-5
Acid concentration (M)	10.17	10.17	10.17	10.17
The average particle size; d_{50} (mm)	0.079	0.079	0.079	0.079
Mixing speed (rpm)	60	60	60	60

Parameters	values
Leaching temperature (°C)	70
Leaching time (min)	180
The amount of acid (cm ³)	130
Liquid-to-solid ratio (cm ³ /g)	3.6/1
Scale-up factor	1
Acid concentration (M)	10.17
The average particle size; d_{50} (mm)	0.079
Mixing speed (rpm)	60
Leach yield (%)	96.72

Table 4. Optimum leach parameters

Table 5. Chemical analysis results of the magnesium chloride solution

Compounds	Weights %
MgCl ₂	46.73
SiO_2	0.04
CaO	0.36
Fe ₂ O ₃	0
Al ₂ O ₃	0
L.O.I.	52.87
Total	100.00
$MgCl_2+L.O.I. = MgCl_2.6H_2O$	99.60

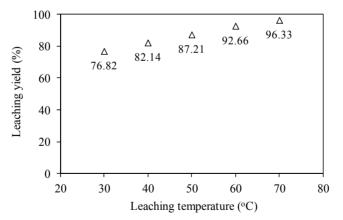
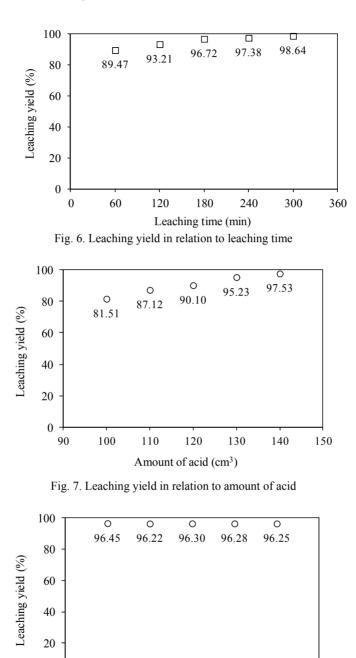


Fig. 5. Leaching yield in relation to leaching temperature



0 1 2 3 4 5 Scale-up factor

6

Fig. 8. Leaching yield in relation to the scale-up factor

Chou et al. (1989) investigated the dissolution of various carbonates (including calcite, magnesite and dolomite) in HCl solutions at 25 °C using coarse particle size samples. However, in this study a fine particle sample of waste magnesite was analyzed at 70 °C. Abali et al. (2006) investigated the optimum conditions for dissolution of magnesite with H₂SO₄ solutions. They reported that the optimum conditions were found to be 65 °C, 5/100 g/cm³, 2M, 60 min and 300 rpm. In the current study the optimum conditions were; leaching temperature 70 °C, leaching time 180 min, the amount of acid 130 cm³, liquid-to-solid ratio 6.3 cm³/g, the acid concentration 10.17 M and a mixing speed of 60 rpm. Abdel-aal at el. (1996) analyzed Egyptian magnesite ore (43.32% MgO) from the Eastern Desert leached with aqueous hydrochloric acid. They reported that the optimum conditions of leaching were ore particle size -0.5 mm, temperature 60 °C, leaching time 15 min, HCl to MgO molar ratio 1.06, and liquid/solid ratio of 2.5:1 cm³/g, recovery 99.1% MgO. By contrast, in this study optimum conditions were; average particle size 0.079 mm, temperature 70 °C, leaching time 180 min, liquid-to-solid ratio 6.3 cm³/g, recovery 99.60% MgCl₂+L.O.I (= MgCl₂·6H₂O).

In the current study from very fine waste material $MgCl_2 \cdot 6H_2O$ was produced with the yield of 99.60% containing no Al_2O_3 and no Fe_2O_3 .

Conclusions

The aim of this study was to investigate the optimization of waste magnesite powder using leaching in hydrochloric acid solutions, to produce high-quality magnesium chloride, and thus, recycle waste magnesite powder. The experimental parameters were: leaching temperature, leaching time, amount of acid, liquid-to-solid ratio, scale-up factor, acid concentration, particle size and mixed speed. The experiments were carried out under reproducible conditions. On completion of the experiments, the optimum leaching parameter levels were found to be temperature 70 °C, leaching time 180 min, amount of acid 130 cm³, liquid-to-solid ratio 3.6 cm³/g, scale-up factor 1, acid concentration 10.17 M, average particle size 0.079 mm and mixing speed 60 rpm. Under the optimum leaching conditions, the yield was 96.72% and pH 8. The produced MgCl₂ solution consisted of 0.04% SiO₂, 0.36% CaO, 0% Fe₂O₃, 0% Al₂O₃, 46.73% MgCl₂, 52.87% L.O.I. and 99.60% MgCl₂+L.O.I. (= MgCl₂·6H₂O). These results show that high-quality magnesium chloride can be successfully produced by recycling waste magnesite powder. In addition to protecting the environment by reducing the amount of waste this process has economic benefits.

Acknowledgments

This study was supported by Kütahya Magnesite Enterprises and the authors would like to thank the managers and employees of the company.

References

- ABALI Y., COPUR M., YAVUZ M., 2006, Determination of the optimum conditions for dissolution of magnesite with H₂SO₄ solution, Indian Journal of Chemical Technology, Vol 13, July 2006, 391–397.
- ABALI Y., BAYCAN S., ARISOY K., VAIZOGULLAR A., 2011, Optimization of Dolomite Ore Leaching in Hydrochloric Acid Solutions, Physicochem. Probl. Miner. Process. 46 (2011) 253–262.
- ABDEL-AAL E. A., IBRAHIM I. A., RASHAD M. M., ISMAIL A. K., 1996, *Hydrometallurgical* processing of Egyptian magnesite ore, Physicochemical Problems of Mineral Processing, 30 (1996) 207–216.
- ATAK S., 1982, Flotasyon uygulamaları ve ilkeleri (in Turkish), ITU, Istanbul.
- BREUSCH, F. L., ULUSOY, E., 1987, Genel ve Anorganik Kimya, (in Turkish), İstanbul.
- CHOU L., GARRELS R. M., WOLLAST R., 1989, Comparative study of the kinetics and mechanism of dissolution of carbonate minerals, Chem. Geology, 78: 269–282.
- DONMEZ B., DEMIR F., LACIN O., 2009, *Leaching kinetics of calcined magnesite in acetic acid solutions*, Journal of Industrial and Engineering Chemistry 15 (2009), 865–869.
- ERDOGAN N., 2002, Kumas Elektro-Filtre Manyezit Tozu Artiklarından Magnezyum Bilesikleri (Magnezyum Oksit, Magnezyum Hidroksit, Magnezyum Klorür ve Magnezyum Diborit) Üretimi, (in Turkish) PhD, Osmangazi University, 180, Eskisehir, Turkey.
- HARRIS G. B., PEACEY J. G., MONETTE S., 1988, Manufacture of concentrated magnesium chloride solution from magnesite for production of magnesium, Chem. Abst., 109: 24855c.
- KAYA M., 1993, *Magnezit ve Bazik Refrakter Teknolojisi*, (in Turkish), Publications of Anadolu University, 450, Eskisehir, Turkey, p. 290
- OZBEK H., ABALI Y., ÇOLAK S., CEYHUN I., KARAGOLGE Z., 1999, *Dissolution kinetics of magnesite mineral in water saturated by chlorine gas*, Hydrometallurgy, 51: 173.
- OZDEMIR M., CAKIR D., KIPCAK I., 2009, Magnesium recovery from magnesite tailings by acid leaching and production of magnesium chloride hexahydrate from leaching solution by evaporation, Int. J. Miner. Process. 93 (2009), 209–212.
- PALCO S., RIGUAD M., 2002, *Metallurgy refractories and environment conference*, Slovakia: Technical University of Kosice, p. 275
- SHIKANO H., 1998, Refractories handbook, Japan, Technical Association of Refractories, p. 127.